2025 Quarterly Report

European Bus Data

Annotated Sample

Market Information European Bus & Coach Markets >8 tonnes GVW




Analyses

- Analyses Bus and Coach Registrations, EU27+UK+ICE+NO+CH, Q1-2025 >8t – by country and manufacturer, including year-on-year comparison (tabular format)
- Analyses Bus and Coach Registrations, EU27+UK+ICE+NO+CH, Q1-2024 >8t – by country and manufacturer, including year-on-year comparison (tabular format)
- Results Q1: January March in 2020 2025, GVW >8t by country and segment, including year-on-year comparison (tabular format)

Analyses

Bus and Coach Registrations, EU27+UK+ICE+NO+CH, Q1-2025 >8t



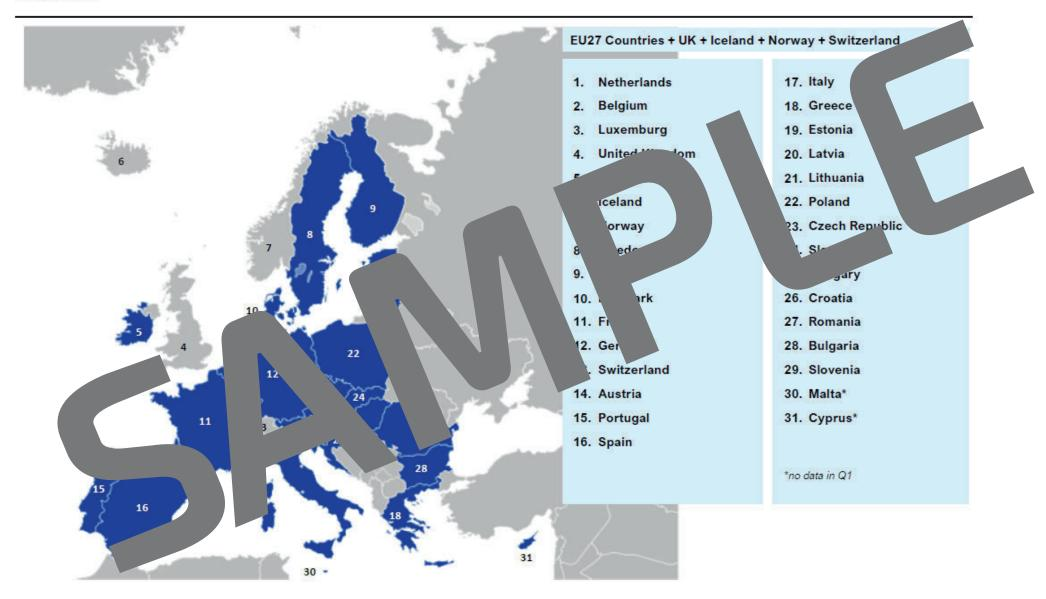


Detailed country-by-country analysis

- Registrations by country and segment (overall total plus coach, intercity, and city buses, where available)
- Visualised in charts (current and previous year)
- Supplementary tables included

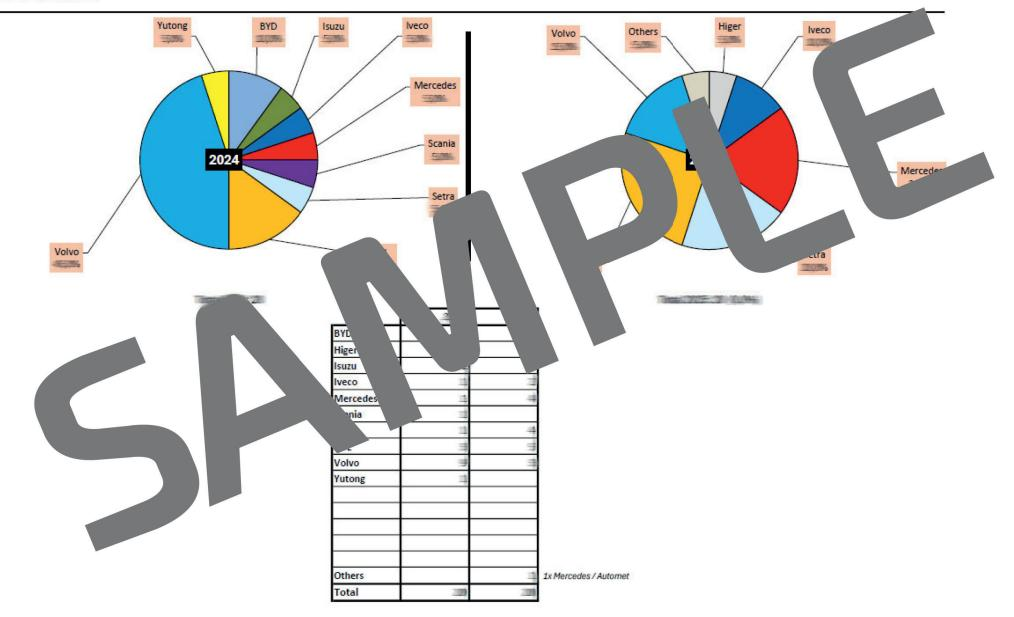


Contents





Registrations 2024 and 2025, Finland - 1 Total, > 8t GVW Year to date: March





Contact

DVV Media Group GmbH Mail: service@dvvmedia.com Phone: +49 40 23714-240









